
Custom bracket for each width


5 bracket per tube provided





Installation method


1. Select correct size bracket for each tube



2. affix curved side of bracket to the back of each tube

recommended adhesive: hot melt glue (with gun)







5 brackets per tube has been supplied.

Space the brackets evenly across the length of each tube





3. Apply adhesive on the back of all brackets



4. Position tubes on desired position on wall.

Press and hold until securely fixed.

